# **BEWI Insulation & Construction (UK) Ltd**

Unit A, Rudford Industrial Estate Ford Road, Ford Nr Arundel West Sussex BN18 0BD

# Tel: 0870 600 3666 e-mail: salesinsulation@bewi.com

website: www.bewi.com



20/5831 Product Sheet 1 Issue 2

# CLAYMASTER COMPRESSIBLE FILL

# CLAYMASTER COMPRESSIBLE FILL LOW DENSITY EXPANDED POLYSTYRENE BOARDS

This Agrément Certificate Product Sheet<sup>(1)</sup> relates to Claymaster Compressible Fill Low Density Expanded Polystyrene Boards, for use below concrete ground beams of a maximum depth of 600 mm, in piled foundation construction, and at the vertical face of deep trench foundations, to reduce pressure exerted on the concrete by expansion of the clay soils (clay heave) during the life of the structure. The product must not be used under ground floor slabs.

(1) Hereinafter referred to as 'Certificate'.

#### The assessment includes

#### **Product factors:**

- compliance with Building Regulations
- compliance with additional regulatory or nonregulatory information where applicable
- evaluation against technical specifications
- assessment criteria and technical investigations
- uses and design considerations

#### **Process factors:**

- compliance with Scheme requirements
- installation, delivery, handling and storage
- production and quality controls
- maintenance and repair

#### Ongoing contractual Scheme elements†:

- regular assessment of production
- formal 3-yearly review



- Section 1. Mechanical resistance and stability
- Section 2. Safety in case of fire
- Section 3. Hygiene, health and the environment
- Section 4. Safety and accessibility in use
- Section 5. Protection against noise
- Section 6. Energy economy and heat retention
- Section 7. Sustainable use of natural resources
- Section 8. Durability

The BBA has awarded this Certificate to the company named above for the product described herein. This product has been assessed by the BBA as being fit for its intended use provided it is installed, used and maintained as set out in this Certificate.

On behalf of the British Board of Agrément

Date of Second issue: 22 May 2024

Originally certificated on 2 March 2015

Hardy Giesler Chief Executive Officer

This BBA Agrément Certificate is issued under the BBA's Inspection Body accreditation to ISO/IEC 17020. Sections marked with † are not issued under accreditation. The BBA is a UKAS accredited Inspection Body (No. 4345), Certification Body (No. 0113) and Testing Laboratory (No. 0357). Readers MUST check that this is the latest issue of this Agrément Certificate by either referring to the BBA website or contacting the BBA directly.

The Certificate should be read in full as it may be misleading to read clauses in isolation. Any photographs are for illustrative purposes only. do not constitute advice and should not be relied upon.

	s only, do not c	onstitute davice and should not be relied upon.
British Board of Agrément		
1 <sup>st</sup> Floor, Building 3, Hatters Lane		tel: 01923 665300
Croxley Park, Watford		clientservices@bbacerts.co.uk
Herts WD18 8YG	©2024	www.bbacerts.co.uk

BBA 20/5831 PS1 Issue 2

Page 1 of 11

### SUMMARY OF ASSESSMENT AND COMPLIANCE

This section provides a summary of the assessment conclusions; readers should refer to the later sections of this Certificate for information about the assessments carried out.

### **Compliance with Regulations**

Having assessed the key factors, the opinion of the BBA is that Claymaster Compressible Fill Low Density Expanded Polystyrene Boards, if installed, used and maintained in accordance with this Certificate, can satisfy or contribute to satisfying the relevant requirements of the following Building Regulations:

252			
5	The Building Regulations 2010 (England and Wales) (as amended)		
Requirement: Comment:	A2	<b>Ground movement</b> The product prevents expansion of clay soils impairing the stability of the structure. See section 1 of this Certificate.	
<b>Regulation:</b> Comment:	7(1)	Materials and workmanship The product is acceptable. See sections 8 and 9 of this Certificate.	
and the second sec	The Bu	ne Building (Scotland) Regulations 2004 (as amended)	
<b>Regulation:</b> Comment:	8(1)	<b>Fitness and durability of materials and workmanship</b> The use of the product can contribute to a construction satisfying the requirements of this Regulation. See sections 8 and 9 of this Certificate.	
<b>Regulation:</b> Standard: Comment:	<b>9</b> 1.1(b)	<b>Building standards - construction</b> Structure The product can contribute to satisfying the relevant requirements of this Standard, with reference to clause $1.1.4^{(1)(2)}$ . See section 1 of this Certificate.	
Standard: Comment:	7.1(a)(b)	Statement of sustainability The product can contribute to satisfying the relevant requirements of Regulation 9, Standards 1 to 6, and therefore will contribute to a construction meeting a bronze level of sustainability as defined in this Standard. See section 6 of this Certificate.	
<b>Regulation:</b> Comment:	12	<ul> <li>Building standards - conversion</li> <li>Comments in relation to the product under Regulation 9, Standards 1 to 6, also apply to this Regulation, with reference to clause 0.12.1<sup>(1)(2)</sup> and Schedule 6<sup>(1)(2)</sup>.</li> <li>(1) Technical Handbook (Domestic).</li> </ul>	
	The Bu	(2) Technical Handbook (Non-Domestic).	
<b>Regulation:</b> Comment:	23(a)(i) (iii)(b)(i)	Fitness of materials and workmanship The product is acceptable. See sections 8 and 9 of this Certificate.	
<b>Regulation:</b> Comment:	30	<b>Stability</b> The product can contribute to satisfying the relevant requirements of this Regulation. See section 1 of this Certificate.	

#### **Additional Information**

#### **NHBC Standards 2024**

In the opinion of the BBA, Claymaster Compressible Fill Low Density Expanded Polystyrene Boards, if installed, used and maintained in accordance with this Certificate, can satisfy or contribute to satisfying the relevant requirements in relation to *NHBC Standards*, Chapters 4.2 *Building near trees*, 4.3 *Strip and trench fill foundations* and 4.4 *Raft, pile, pier and beam foundations*.

### **Fulfilment of Requirements**

The BBA has judged Claymaster Compressible Fill Low Density Expanded Polystyrene Boards to be satisfactory for use as described in this Certificate. The product has been assessed as low density expanded polystyrene boards, for use below concrete ground beams of a maximum depth of 600 mm, in piled foundation construction, and at the vertical face of deep trench foundations, to reduce pressure exerted on the concrete by expansion of the clay soils (clay heave) during the life of the structure.

#### ASSESSMENT

#### Product description and intended use

The Certificate holder provided the following description for the product under assessment. Claymaster Compressible Fill Low Density Expanded Polystyrene Boards are low-density expanded polystyrene (EPS) boards, coloured pink.

The boards are available in the standard sizes shown in Table 1.

Table 1 Board sizes (in mm)			
Thickness	Length <sup>(1)</sup>	Width <sup>(1)</sup>	
50	2400	600 or 1200	
75	2400	600 or 1200	
100	2400	600 or 1200	
150	2400	600 or 1200	
200	2400	600 or 1200	

(1) Non-standard sizes are available to special order.

#### **Product assessment – key factors**

The product was assessed for the following key factors, and the outcome of the assessments is shown below. Conclusions relating to the Building Regulations apply to the whole of the UK unless otherwise stated.

#### **1** Mechanical resistance and stability

Data were assessed for the following characteristics.

#### 1.1 <u>Behaviour under loading</u>

1.1.1 The product was tested to establish its compressive stress-strain relationship, to assess the compressibility of the product. The result is given in Table 2.

Product assessed	Assessment method	Requirement	Results
Claymaster	BBA Method	Compressibility of the product.	Pass
Compressible Fill Low	The stress-strain relationship of the		
Density Expanded	product up to 40 <sup>(1)</sup> kN·m⁻² pressure is		
Polystyrene Boards		defined	

(1) Claymaster Compressible Fill Low Density Expanded Polystyrene Boards did not compress significantly until load exceed 20 kN·m<sup>-2</sup>.

1.1.2 On the basis of data assessed, the product has sufficient compressibility to protect the underside or side of foundations from the effect of clay heave.

1.1.3 The product was tested to establish its resistance to construction loads, as may be expected during the installation of the product and the subsequent over-concreting. The test result is given in Table 3.

Table 3 Load capacity of the Claymaster Compressible Fill against deformation under the construction loads

Product assessed	Assessment method	Requirement	Results
Claymaster	BBA Method	Resistance to construction load.	Pass
Compressible Fill Low		The product must not deform by	
Density Expanded		more than 4 mm under the load of	
Polystyrene Boards		15 kN⋅m <sup>-2</sup>	

1.1.4 On the basis of data assessed, the product has sufficient resistance and compressibility to resist the anticipated actions in the temporary and permanent condition.

# 2 Safety in case of fire

Not applicable.

### **3** Hygiene, health and the environment

Not applicable.

### 4 Safety and accessibility in use

Not applicable.

### **5** Protection against noise

Not applicable.

### 6 Energy economy and heat retention

Not applicable.

### 7 Sustainable use of natural resources

The product is made from EPS, which can be recycled.

### 8 Durability

#### 8.1 Service life

8.1.1 The potential mechanisms for degradation and the known performance characteristics of the materials in the product were assessed.

8.1.2 The product is dimensionally stable under varying conditions of temperature and humidity. It is rot-proof and water resistant and will remain effective as a compressible fill for the expected life of the building in which it is installed.

### **PROCESS ASSESSMENT**

Information provided by the Certificate holder was assessed for the following factors:

### 9 Design, installation, workmanship and maintenance

9.1 <u>Design</u>

9.1.1 A suitability competent and experienced individual must perform a site-specific assessment, and design the correct minimum thickness of the product from the expected expansion using the information in sections 9.1.1.1 to 9.1.1.4 and 9.1.2 and 9.1.3 of this Certificate.

#### For ground beams and pile caps

9.1.1.1 The maximum likely vertical ground movement due to clay heave (*H* mm) must be established from the site investigation.

9.1.1.2 The acceptable upward pressure on the concrete (*P* kN·m<sup>-2</sup>) must be established as used in the concrete design.

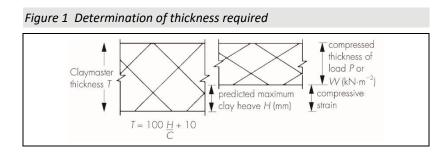
#### For trench-filled foundations

9.1.1.3 The expected lateral movement due to clay heave (H mm) must be established from the site investigation.

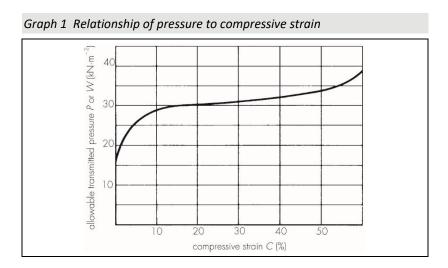
9.1.1.4 The maximum acceptable lateral pressure on the foundation as used in the concrete design ( $W \text{ kN} \cdot \text{m}^{-2} - W$ ) must not exceed 40 kN·m<sup>-2</sup>.

9.1.2 The thickness of the product is then established (see Figure 1) by finding the value of the compressive strain (C %) from Graph 1 (using design value for P or W) and calculating the thickness of the product required (T mm) from the formula:

$$T = 100 \frac{H}{c} + 10$$



9.1.3 The pressure transmitted versus strain of the product must be as shown in Graph 1, which is based on a strain rate of 2% per day.



9.1.4 The product must not be used where the depth of in-situ concrete is greater than 600 mm in a single pour.

9.1.5 Claymaster Compressible Fill Fill Low Density Expanded Polystyrene Boards must not be used under ground floor slabs.

9.1.6 It is important that the whole of the underside of concrete members is protected with the product to prevent differential loading on the member.

9.1.7 For sites subject to *NHBC Standards* 2024, the product thicknesses as shown in Table 4 of this Certificate are required.

Table 4 Lateral ground movement and void characteristics		
Shrinkage potential	Predicted lateral movement.	
	NHBC recommended void (mm)	
Low	0	
Medium	25	
High	35	

#### 9.2 Installation

9.2.1 Adequate supervision must be maintained and, if required, the Certificate holder's specialists will attend the site to provide demonstrations and ensure correct installation.

9.2.2 Normal precautions for handling EPS materials must be taken to avoid damaging the product during off-loading, storage, handling and installation. Any damaged areas must be repaired or replaced before pouring the concrete.

#### 9.3 Workmanship

The product is designed to be installed by a contractor experienced with this type of product. It is usual practice to have the Certificate holder's specialist on site to ensure correct installation.

#### 9.4 Maintenance and repair

Once installed, the product does not require maintenance.

### **10 Manufacture**

10.1 The production processes for the product have been assessed, and provide assurance that the quality controls are satisfactory according to the following factors:

10.1.1 The manufacturer has provided documented information on the materials, processes, testing and control factors.

10.1.2 The quality control operated over batches of incoming materials has been assessed and deemed appropriate and adequate.

10.1.3 The quality control procedures and product testing to be undertaken have been assessed and deemed appropriate and adequate.

10.1.4 The process for management of non-conformities has been assessed and deemed appropriate and adequate.

10.1.5 An audit of each production location was undertaken, and it was confirmed that the production process was in accordance with the documented process, and that equipment has been properly tested and calibrated.

10.1.6 Quality control checks are carried out during manufacture, on:

- the density of the polystyrene beads
- the weight of the boards
- load/deformation characteristics.

† 10.2 The BBA has undertaken to review the above measures on a regular basis through a surveillance process, to verify that the specifications and quality control operated by the manufacturer are being maintained.

### **11** Delivery and site handling

11.1 The Certificate holder stated that the product is delivered to site polythene wrapped.

11.2 Each pack carries a label bearing the Certificate holder's name, product description, essential instructions for storage and the BBA logo incorporating the number of this Certificate.

11.3 Delivery and site handing must be performed in accordance with the Certificate holder's instructions and this Certificate, including:

11.3.1 The product must be stored flat and protected from high winds and prolonged exposure to sunlight.

11.3.2 Care must be taken to avoid contact with solvents and liquid bitumen or mastic products. The boards must not be exposed to open flame or other ignition sources.

### **ANNEX A – SUPPLEMENTARY INFORMATION †**

Supporting information in this Annex is relevant to the product but has not formed part of the material assessed for the Certificate.

### <u>Construction (Design and Management) Regulations 2015</u> Construction (Design and Management) Regulations (Northern Ireland) 2016

Information in this Certificate may assist the client, designer (including Principal Designer) and contractor (including Principal Contractor) to address their obligations under these Regulations.

### UKCA marking

The Certificate holder has taken the responsibility of CE marking the product in accordance with harmonised European Standard BS EN 14933 : 2007.

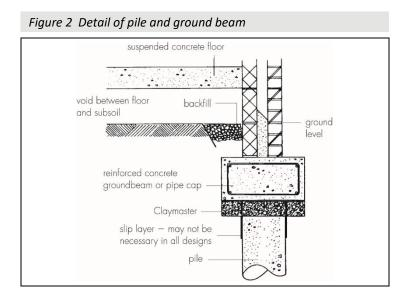
### Management Systems Certification for production

The management system of the manufacturer has been assessed and registered as meeting the requirements of ISO 9001 : 2015 by CQS Ltd (Certificate GB2005746).

#### Additional information on installation

#### Procedure

A.1 Underground beams and pile caps should be used in piled construction (see Figure 2).



A.2 The trenches are excavated as normal, but taking account of the required thickness of the product.

A.3 The bottom of the excavation must be flat, even and properly compacted. In certain situations, this may require blinding the trench bottom with concrete or granular material.

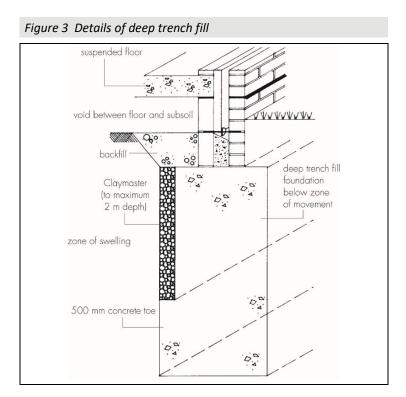
A.4 The product is laid closely butted on the prepared excavation, ensuring that the whole area of the ground beam is covered. Small gaps between boards must be backfilled with as-dug or granular material.

A.5 Where concrete piles protrude into the trench, the product is cut to suit with a fine-toothed saw.

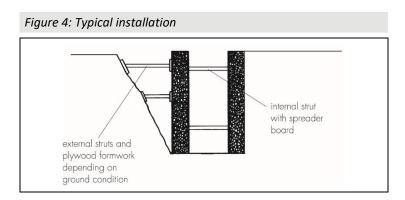
A.6 Sufficient concrete spacer blocks must be used to ensure that the correct depth of concrete cover to the reinforcement is achieved. The quantity and type of spacer blocks must be established so that the load transmitted to the product must not exceed  $15 \text{ kN} \cdot \text{m}^{-2}$ , to prevent penetration into the product. The dimensions of the spacer blocks must be 75 by 75 mm (as a minimum) and the spacer blocks must be at maximum 500 mm centres.

#### Vertical faces of trench-fill foundations

A.7 The excavation must be founded below the movement zone of the clay and the boards positioned in accordance with NHBC requirements, ie 500 mm above the bottom of the trench on the zone-of-swelling side of the excavation (see Figure 3).



A.8 To ensure that the product remains in the correct position and to prevent breakage, it should be adequately supported on both faces prior to concreting (see Figure 4).



A.9 Internal support must be provided in the form of struts with adequate spreader plates.

A.10 External support may be provided at the face of the excavation except in flinty or boulder clay, where sharp projections may cause damage and/or where the trench sides do not provide adequate support (see Figure 4).

A.11 The product must be adequately restrained to prevent uplift during concrete placement.

A.12 Small infill panels (offcuts) must be securely fixed in position.

# Bibliography

BS EN 14933 : 2007 Thermal insulation and light weight fill products for civil engineering applications — Factory made products of expanded polystyrene (EPS) — Specification

BS EN ISO 9001 : 2015 Quality management systems — Requirements

### Conditions

1 This Certificate:

- relates only to the product that is named and described on the front page
- is issued only to the company, firm, organisation or person named on the front page no other company, firm, organisation or person may hold or claim that this Certificate has been issued to them
- is valid only within the UK
- has to be read, considered and used as a whole document it may be misleading and will be incomplete to be selective
- is copyright of the BBA
- is subject to English Law.

2 Publications, documents, specifications, legislation, regulations, standards and the like referenced in this Certificate are those that were current and/or deemed relevant by the BBA at the date of issue or reissue of this Certificate.

3 This Certificate will be displayed on the BBA website, and the Certificate Holder is entitled to use the Certificate and Certificate logo, provided that the product and its manufacture and/or fabrication, including all related and relevant parts and processes thereof:

- are maintained at or above the levels which have been assessed and found to be satisfactory by the BBA
- continue to be checked as and when deemed appropriate by the BBA under arrangements that it will determine
- are reviewed by the BBA as and when it considers appropriate.

4 The BBA has used due skill, care and diligence in preparing this Certificate, but no warranty is provided.

5 In issuing this Certificate the BBA is not responsible and is excluded from any liability to any company, firm, organisation or person, for any matters arising directly or indirectly from:

- the presence or absence of any patent, intellectual property or similar rights subsisting in the product or any other product
- the right of the Certificate holder to manufacture, supply, install, maintain or market the product
- actual installations of the product, including their nature, design, methods, performance, workmanship and maintenance
- any works and constructions in which the product is installed, including their nature, design, methods, performance, workmanship and maintenance
- any loss or damage, including personal injury, howsoever caused by the product, including its manufacture, supply, installation, use, maintenance and removal
- any claims by the manufacturer relating to UKCA marking and CE marking.

6 Any information relating to the manufacture, supply, installation, use, maintenance and removal of this product which is contained or referred to in this Certificate is the minimum required to be met when the product is manufactured, supplied, installed, used, maintained and removed. It does not purport in any way to restate the requirements of the Health and Safety at Work etc. Act 1974, or of any other statutory, common law or other duty which may exist at the date of issue or reissue of this Certificate; nor is conformity with such information to be taken as satisfying the requirements of the 1974 Act or of any statutory, common law or other duty of care.

**British Board of Agrément** 1<sup>st</sup> Floor, Building 3, Hatters Lane Croxley Park, Watford Herts WD18 8YG

©2024

tel: 01923 665300 clientservices@bbacerts.co.uk www.bbacerts.co.uk